

# 2022 Annual Results Presentation

Stephen Billingham, Chairman Boris Schucht, Chief Executive Officer Ralf ter Haar, Chief Financial Officer

#### Disclaimer



These materials have been prepared by Urenco Limited ("Urenco"). Any person or entity considering making any investment based upon information contained in these materials should ensure that they are properly, independently and professionally advised. These materials were designed for use by specific persons familiar with the business and affairs of Urenco and its subsidiaries and should be considered only in connection with other information, oral or written, provided by Urenco (or any subsidiary) herewith. These materials are not intended to provide the sole basis for evaluating, and should not be considered as a recommendation with respect to, any transaction or other matter.

The information in these materials, which does not purport to be comprehensive, has been provided by Urenco and has not been independently verified. While this information has been prepared in good faith, no representation or warranty, express or implied, is or will be made and no responsibility or liability is or will be accepted by Urenco or any of the Urenco's subsidiaries or by any of their respective officers, employees or agents in relation to the accuracy or completeness of these materials or any other written or oral information made available to any interested party or its advisers and any such liability is expressly disclaimed.

Certain statements contained in these materials, including any descriptions or statements regarding the possible future results of operations, any statement preceded by, followed by or which includes the words "believes", "expects", "intends", "will", "may", "anticipates", or similar expressions, and other statements that are not historical facts, are or may constitute "forward looking statements". Because such statements are inherently subject to risks and uncertainties, actual results may differ materially from those expressed or implied by such forward-looking statements. Such risks and uncertainties include but are not limited to (a) risks and uncertainties relating to the nuclear industry, consumer demand, political and economic conditions and government regulation and (b) such other risks and uncertainties as are detailed herein. All written and oral forward-looking statements attributable to Urenco are expressly qualified in their entirety by the cautionary statements set forth in this paragraph, and accordingly any person or entity reviewing these materials should not rely on such forward-looking statements.

Urenco gives no undertaking to provide recipients of these materials with access to any additional information or to update these materials or any additional information, or to correct any inaccuracies in it which may become apparent.

# Urenco's refreshed strategy: video





Click here to watch our corporate video.

### Today's speakers



Boris Schucht
Chief Executive Officer



- Appointed May 2019.
- 30 years in the energy sector.
- Previously CEO at 50Hertz, one of the German Transmission System Operators.
- More than 20 years in senior executive positions across Europe, including for the Vattenfall Group.
- Director of the World Nuclear Association.
- Member of the Supervisory Board of Flughafen Wien AG (Vienna Airport).
- Diploma in Mechanical Engineering from the University of Aachen.

Ralf ter Haar
Chief Financial Officer



- Appointed November 2014.
- Previously worked as Senior Vice President and Corporate Controller at NXP Semiconductors and CFO Asia Pacific for Alcatel-Lucent.
- More than 30 years' experience in the energy sector, high tech industries and banking.
- Holds an MSc in economics and an LLM in business law from the Erasmus University Rotterdam.

## Agenda



#### CEO's Review of Business Highlights

CFO's Review of 2022 Financial Results

Outlook

Q&A

## Urenco's 2022 business highlights





- Security of energy supply and climate change driving increased demand for nuclear power and, as a result, uranium enrichment services.
- Long-term demand for enrichment services and price levels visibly increasing;
   and facilitating investment in our production capacity.
- New investment programme launched to refurbish and extend our production capacity at all four sites.
- Revenue slightly increased to €1,717 million due to higher demand and price levels.
- Order book up by 24% since the start of the year, to €10.8 billion.
- Reversal of impairments recorded against our US facility led to a net income of €1,173 million.
- US Decommissioning Trust established and €482 million invested.

### Our response to the Ukraine conflict

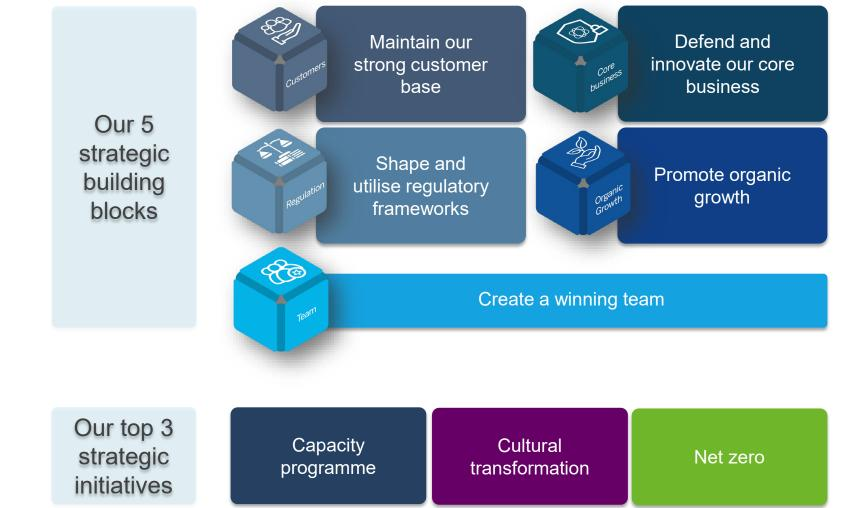




- Conflict in Ukraine dramatically changed the energy market: security of energy supply alongside climate change became focus areas for our customers.
- Urenco reacted promptly to prepare for new situation, both strategically and operationally - contracts with Russian counterparties immediately terminated.
- Existing capacity at all four sites can meet recent increased demand for enrichment services by adapting operational parameters.
- New capacity programme launched to refurbish and extend enrichment capacity to meet increased demand, both near-term and long-term.
- Continued support for our Ukrainian customer, Energoatom.

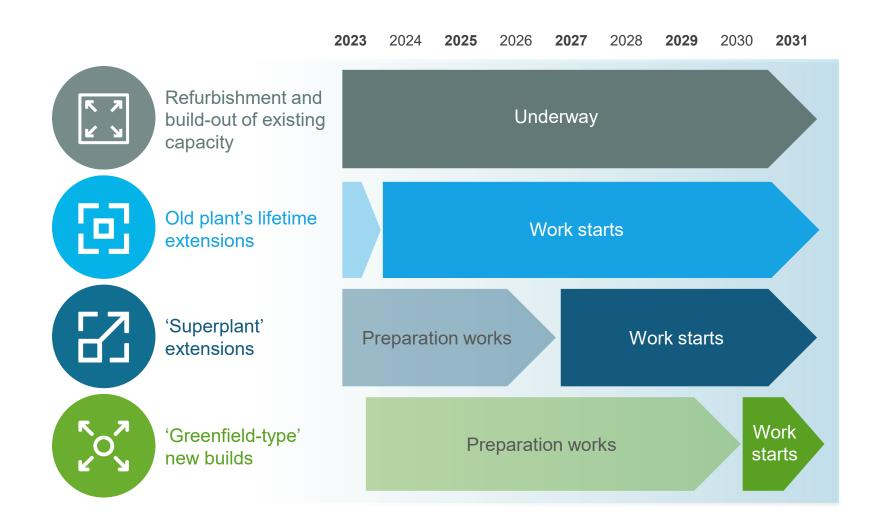
# Strategic shift due to changed geopolitical situation





# Capacity options near and long-term





#### Market developments - USA





- The US Inflation Reduction Act of 2022 includes:
- Production tax credit to support continued operation of existing nuclear power plants.
- \$700 million in new funding to support DOE's HALEU Availability Program and domestic production of HALEU. DOE is expected to issue an RFP later this year.
- Under the Bipartisan Infrastructure Law, DOE is funding its Advanced Reactor Demonstration Program.

# Market developments - Europe





- **EU**: Approved classification of nuclear as "environmentally sustainable" under Green Taxonomy in June 2022 and in February 2023 adopted two Delegated Acts under which hydrogen produced with nuclear energy is to be considered green.
- The UK: Confirmed ambition to ramp up domestic nuclear generation capabilities to 24GW (up to 25% of demand) in April 2022 Energy Security Strategy and committed to a £700m stake in Sizewell C in November 2022.
- Several European countries including Netherlands and Belgium announced lifetime extensions or new nuclear capacity to meet security of supply and climate goals.

## Market developments – rest of world





- Japan: Reversed no new-build policy, ordering development and construction of next-generation nuclear power plants.
- South Korea: Construction of Shin-Hanul-3 and -4 to resume and operations of existing reactors to continue.
- United Arab Emirates: Barakah-3 went into commercial operation in February 2023, joining units 1 and 2. Operating license at Barakah-4 due.

## Next generation fuels





#### LEU+ (enriched uranium up to 10%)

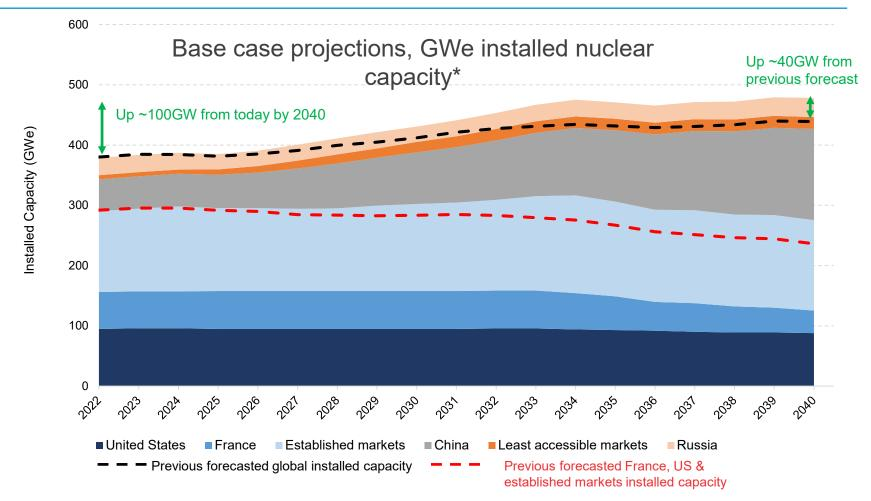
- Customers require low enriched uranium plus (LEU+) to optimise fuel cycles in existing nuclear power plants. First contract for LEU+ signed.
- LEU+ programmes at our US and UK sites. Delivery of LEU+ from 2025.

#### Advanced fuels (HALEU – enriched uranium between 10% and 20%)

- Projects for next generation nuclear power plants require higher enriched fuel.
- Preparing to invest in facility to deliver advanced fuels.
- Urenco is strongly committed to supporting the development of fuels for the next generation of nuclear reactors for civil use.
- Discussions with UK and US Governments ongoing to define government support and funding for investment plans.

#### The Urenco market forecast





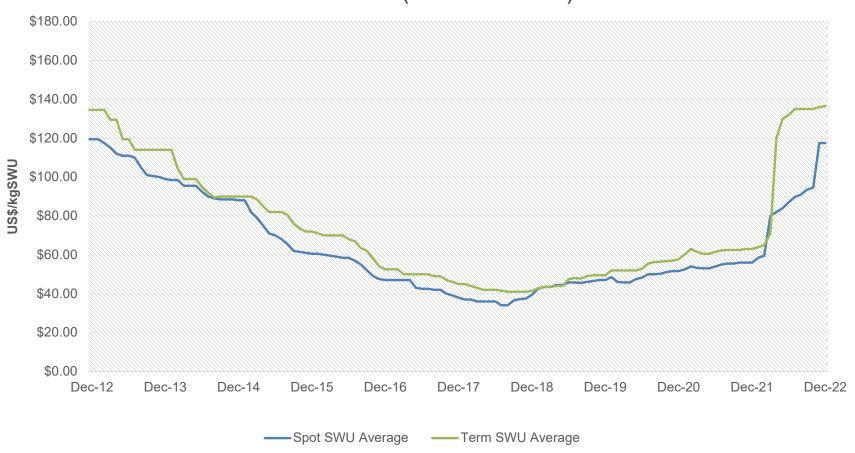
- Climate change and security of supply are driving an increasing nuclear capacity.
- Demands of next generation nuclear power plants not included.

<sup>\*</sup> Excl. Gen IV and HALEU reactor demand

# SWU market price development



#### SWU Prices (11-Year Period)



#### **Customers**





- 50 customers in 19 countries.
- New customer country Bulgaria.
- Long term order book at end of 2022:
   €10.8 billion, increased by 24%
- Our product offering:
  - Enrichment services
  - Natural uranium
  - Conversion
  - U<sub>3</sub>O<sub>8</sub>

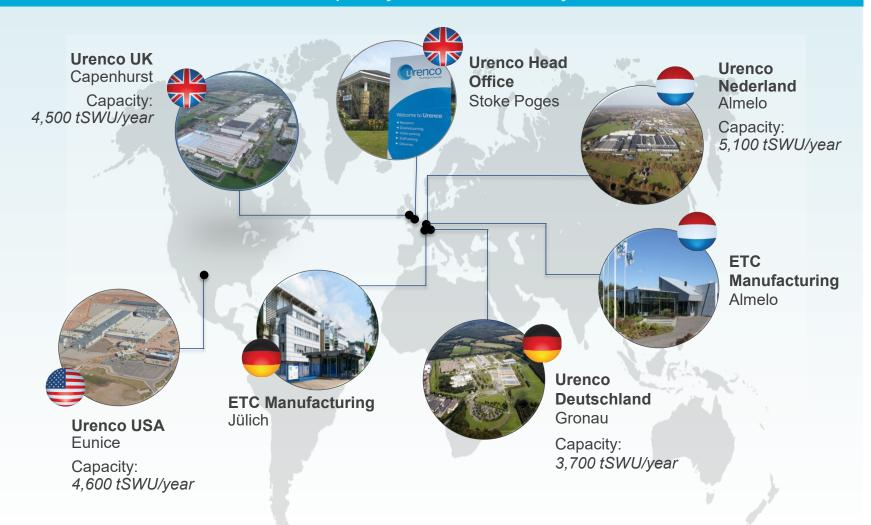
#### Total revenue split by region - 2022



# Our global production



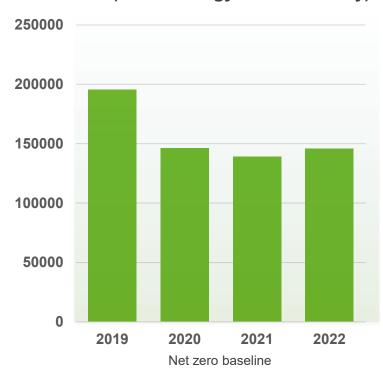
#### Total capacity: 17,900 tSWU/year



# Urenco's 2022 sustainability highlights

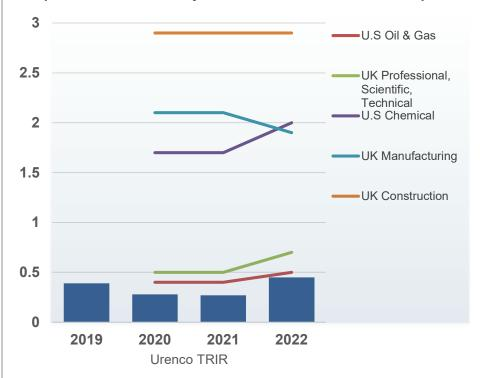


# Carbon emissions (scope 1 & 2) metric tons CO2e (direct energy and electricity)



 Slight increase in carbon emissions due to higher higher carbon intensities of electricity supplies to our sites in the Netherlands and Germany.

# Safety: Total Reportable Injury Rate reduction (TRIR: LTIs/MTIs per 200,000 hours worked)



- A full return to sites post-Covid resulted in a slight increase in injuries.
- Results remain strong compared to industry benchmarks.

# Urenco's 2022 sustainability highlight





2030

Scope 1 and 2 emissions

100%\* reduction by 2030
(2019 baseline)
\*Exceeds minimum SBTi standards for 1.5°C pathway

Scope 3 emissions

30% reduction by 2030 (2019 baseline)

2040

Net zero By 2040



- Ambitious net zero targets set
- Carbon Disclosure Project score from B- to "B"

Total social investment spend

€ 1.7 million (2022)



We joined the World Business Council for Sustainable Development - the premier global, CEO-led community of over 200 of the world's leading sustainable businesses

<sup>\*</sup>Joined Science Based Target initiative (SBTi) to validate net zero targets.

### Other business development





#### Urenco Stable and Medical Isotopes

- Increased supply of stable isotopes for medical, industrial and research.
- Equivalent of around two million patient treatments in medical sector.

#### Decommissioning and nuclear stewardship

- Urenco Nuclear Stewardship celebrated 10<sup>th</sup> anniversary in 2022.
- Ramp up of production at Tails Management Facility.

## Agenda



CEO's Review of Business Highlights

#### CFO's Review of 2022 Financial Results

Outlook

Q&A

# Financial summary 2022 vs. 2021

(€ million)



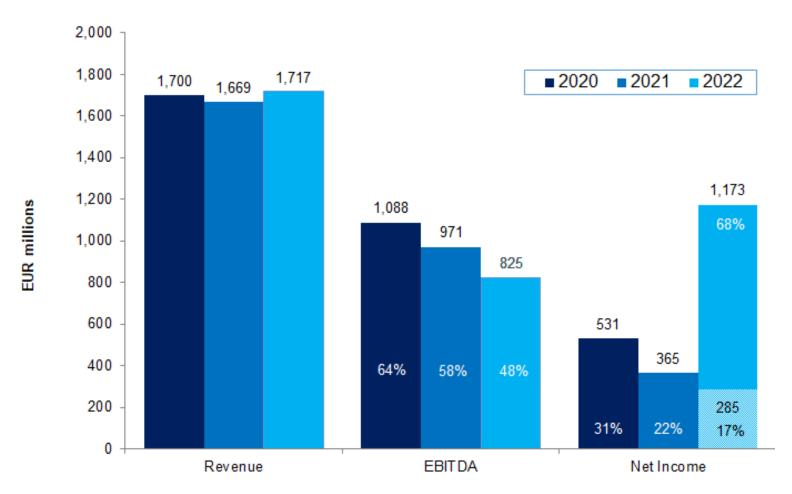
Year ended 31 December	2022	2021
Revenue	1,717	1,669
EBITDA	825	971
EBITDA margin %	48%	58%
Income from operating activities – pre exceptional items	444	636
Exceptional items <sup>1</sup>	921	0
Net income – pre exceptional items	285	365
Net income margin – pre exceptional items	17%	22%
Net Income – post exceptional items	1,173	365
Capital expenditure <sup>2</sup>	184	142
Cash generated from operating activities	1,134	1,028
(Net Cash) / Net Debt	(627)	12

#### Note

- 1. Exceptional items in 2022 comprise a €921m pre tax reversal of impairment charges relating to the USA cash generating unit; €888m on a post-tax basis. No exceptional items in 2021.
- 2. Capital expenditure reflects investment in property, plant and equipment and intangibles, plus prepayments in respect of fixed asset purchases for the period and includes capital accruals reported in working capital payables

### Financial summary 2020 – 2022





<sup>\* 2022</sup> Net Income of €1,173 million is shown after exceptional items comprising a reversal of impairment on USA operations (€888 million post tax). Before exceptional items, Net Income was €285 million.

<sup>\* 2021</sup> Net Income contains no exceptional items.

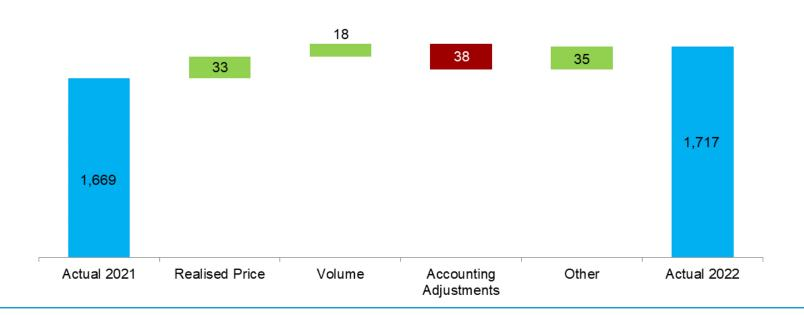
<sup>\* 2020</sup> Net Income of €531 million is shown before exceptional items (€26 million post tax). After exceptional items, Net Income was €505 million.

# Revenue



- Revenue impacted by:
  - Higher realised prices for both SWU and Uranium.
  - Higher SWU volumes partially offset by lower Uranium volumes.
  - Higher deferred revenue associated with IFRS15.
  - Higher Stable Isotopes and other non-enrichment revenue.





#### **EBITDA**



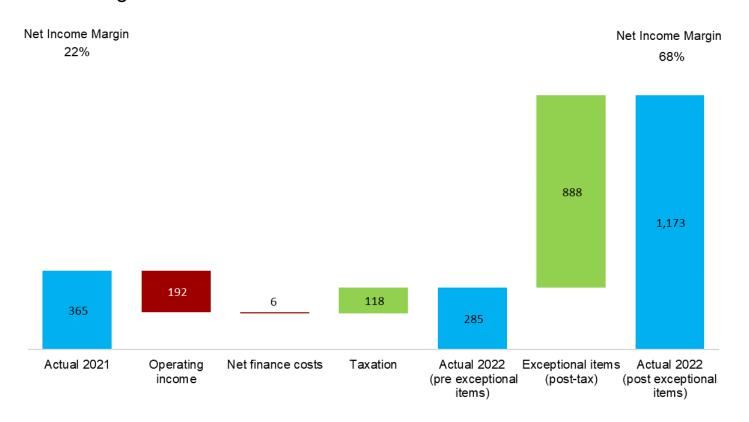
- EBITDA trajectory driven by:
  - Higher revenues partially offset by increased costs of production and inventory.
  - Increased OPEX driven by higher inflation, continued ramp up of TMF and generally more activity as we position the business for future growth.
  - Higher net costs of nuclear provisions.



#### **Net Income**



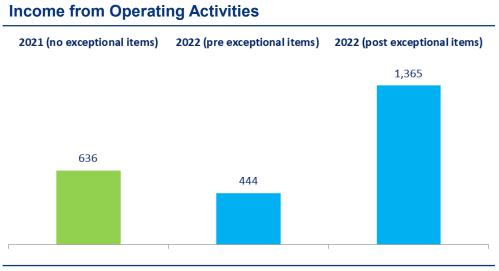
- Increase in Net Income (post exceptional items) reflects:
  - Decline in Net Income (pre-exceptional items) stemming from lower operating income, partially offset by reduced tax expenses.
  - Net Income post exceptional items positively impacted by non-cash impairment reversal against our US assets.



# **Exceptional items**

(€ million)







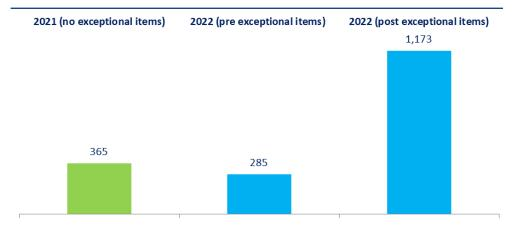
# Reversal of impairment on USA assets

- Pre-tax €922 million
- Post-tax €888 million

#### 2021

#### No exceptional items

#### **Net Income**

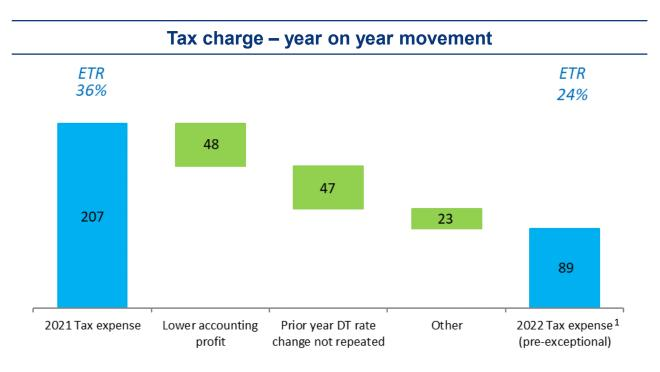


#### **Taxation**

(€ million)



- Tax charge in 2022 was €89m, pre-exceptional items (2021: €207m); the decrease is mainly due to lower accounting profits in 2022, together with the prior year impact of revaluing the Group's net UK deferred tax liability from 19% to 25%. This wasn't repeated in 2022.
- Cash tax paid in 2022 was €80m (2021: €146m) due to the timing and phasing of cash tax payments which can often span multiple years.



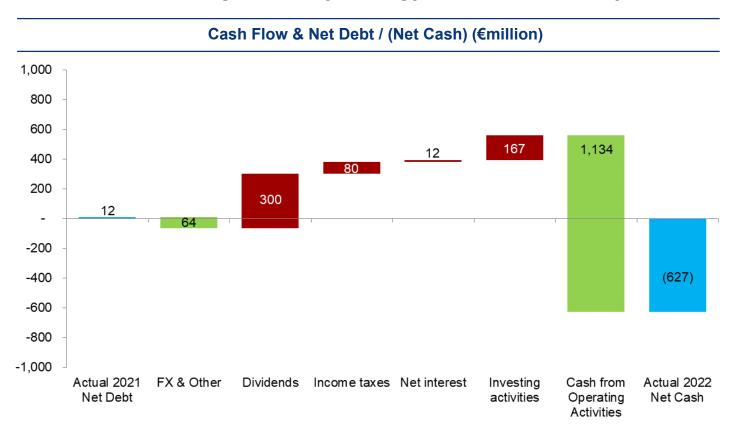
#### Note

1. €123m post-exceptional items

#### Cash flow & Net Cash



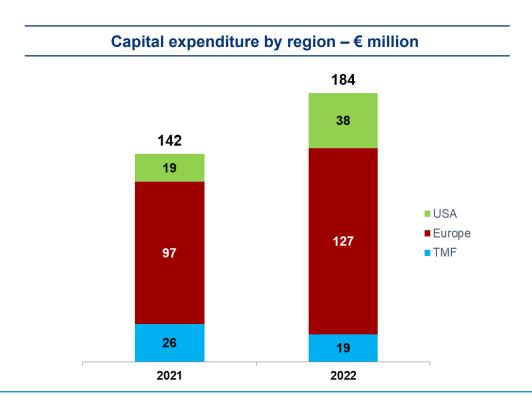
- Cash generated from operating activities remains very strong at €1,134 million, largely reflecting favourable working capital movements.
- Cash dividends paid in the year of €300 million (2021: €300 million).
- Net debt reduced from €12m in 2021 to €627m net cash in 2022.



# Capital expenditure (€ million)



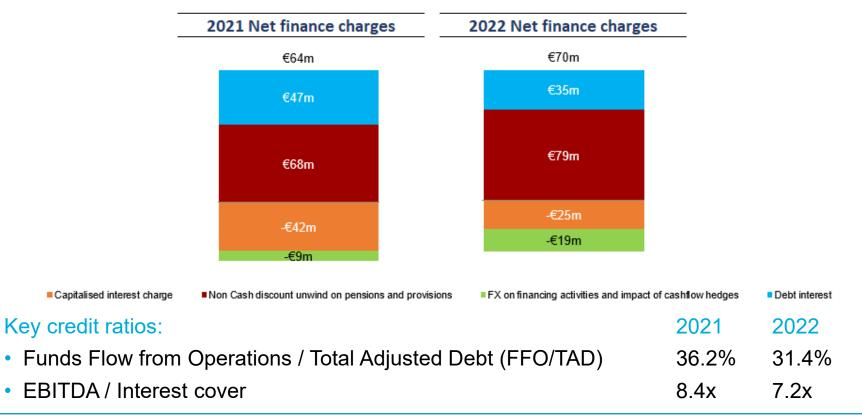
- Capital expenditure increased to €184 million in 2022.
- Commissioning of TMF complete.
- Capital expenditure on maintenance of enrichment assets now at a sustainable level. Additional expenditure now taking place to expand capacity in the near term.



# Net finance charges (€ million)



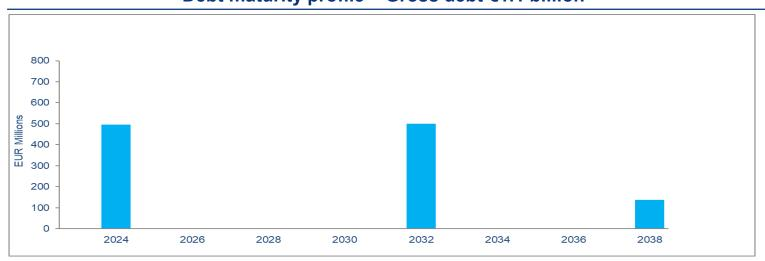
- Higher unwinding of discount on provisions primarily due to the increase in nuclear provisions.
- Lower debt interest due to debt and swap maturities in 2022 replaced with debt at a lower overall interest rate.
- Reduction in capitalised interest due to progression of TMF to operational status.



#### Debt structure – 31 December 2022

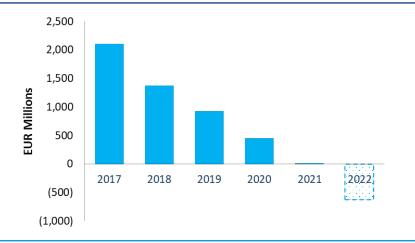






#### (Net cash) / Net debt € million

#### **Currency mix**





# Liquidity and Financial Policy



#### Liquidity

- Cash and short term investments €1,793 million at 31 December 2022.
- Includes €482 million in US decommissioning trust.
- €500 million sustainability–linked committed revolving credit facility (RCF), maturing 2027, undrawn.
- Eurobond issued June 2022 €500 million.

#### **Credit Rating**

- Maintain strong investment-grade credit rating and healthy capital ratios in order to support long term business success:
  - Moody's Baa1 (stable)
  - S&P BBB+ (stable)

#### Financial Policy

 Dividend payments should not normally exceed earnings and be set to protect BBB+ / Baa1 credit rating and only higher if ratings headroom exists.

# Agenda



- CEO's Review of Business Highlights
- CFO's Review of 2022 Financial Results
- Outlook
- Q&A

# Summary and outlook



Climate change & security of supply

Growing order book

Investing in capacity

Committed to net zero Deep expertise in related areas

- Climate change and security of supply remain the main drivers for nuclear energy.
- Growing customer base and increasing supply of enrichment services and serving all major utilities in our markets with a 24% increase in our order book.
- Responding to increased demand with our capacity programme.
- Committed to 100% net zero emissions by 2040.
- Developing fuels for next generation of reactors; enhancing stable and medical isotopes production; expertise in nuclear stewardship.

Resulting in continued strong financial and operational performance.

# Agenda



- CEO's Review of Business Highlights
- CFO's Review of 2022 Financial Results

Outlook

#### • Q&A





### **Questions & Answers**

#### **Contacts**





- Rebecca Astles

   Interim Head of Communications
   +44 1753 660660

   rebecca.astles@urenco.com
- Gerard Tyler
   Group Treasurer
   +44 1753 660670
   Gerard Tyler @urenco.com

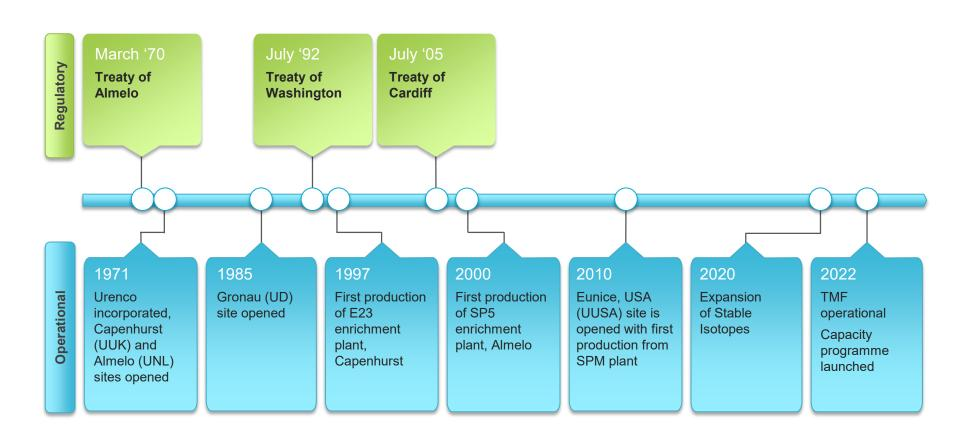
Urenco Limited
 Sefton Park
 Stoke Poges
 Bucks SL2 4JS

# **Appendix**



#### **Urenco Group**





# Our centrifuge technology



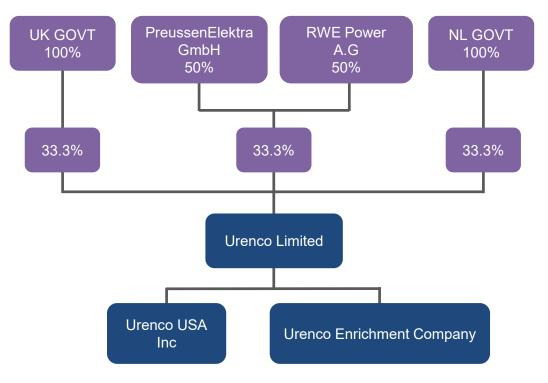
 An explanation of our uranium enrichment process: <u>www.urenco.com/about/tours/cascade-hall</u>



### Ownership and oversight



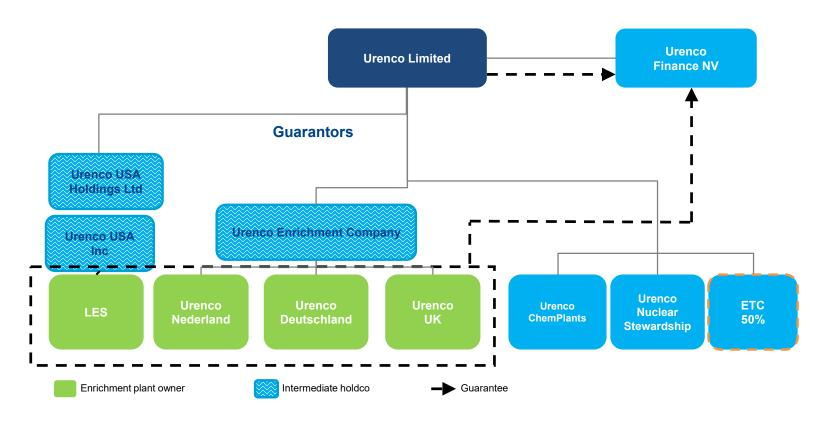




- Treaties of Almelo,
   Washington and Cardiff
- Government representatives, named the 'Joint committee' provide oversight of Urenco's security and safeguards
- Urenco's shareholders and Board are responsible for the corporate governance of the company and approving commercial decisions

#### Group structure



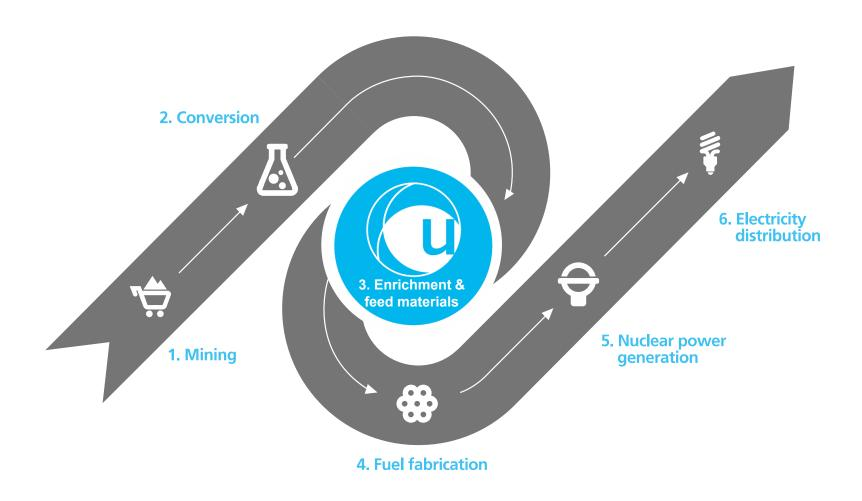


- · All borrowing for the Group is undertaken by Urenco Limited and Urenco Finance NV
- Repayment of the EMTN programme is guaranteed by Urenco Limited and certain key subsidiaries<sup>1</sup>

Note Major entities only. Simplified structure. ETC is held 22% by Urenco Limited, 28% by Urenco Deutschland 1. Subject to the terms and conditions of the notes. Refer to the Base Prospectus for further information

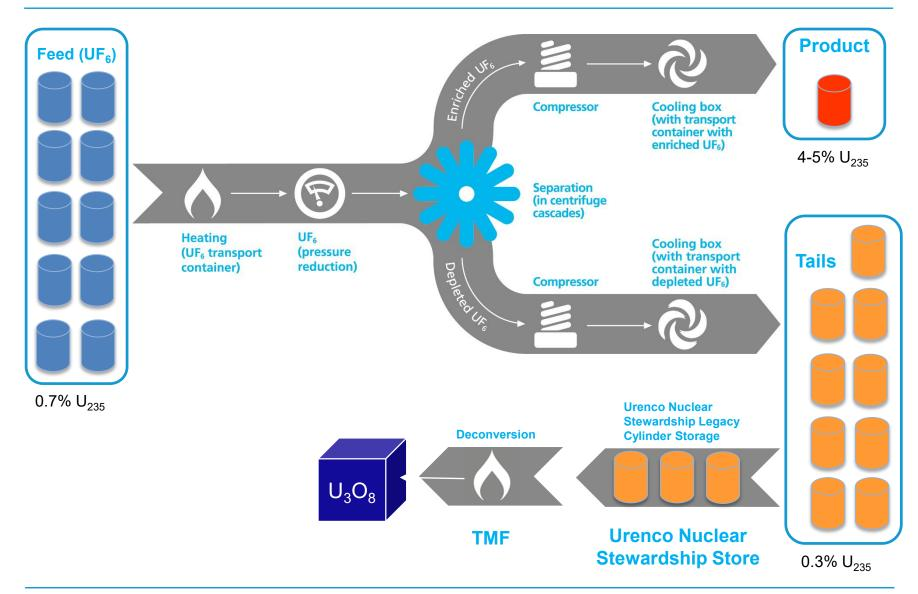
# The nuclear fuel cycle





#### **Enrichment** · Tails · Deconversion





## Uranium feed market price development



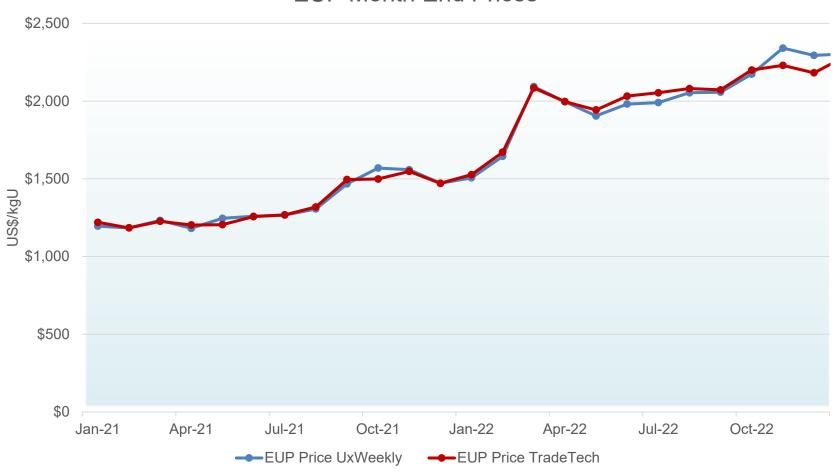




# **EUP Price development**







EUP Prices calculated at 4.4Product Assay and 0.22 Tails Assay